

Jackson Park Condominium Association

August 2023 Newsletter

Hurricane Idalia

According to the latest reports from the National Hurricane Center, Hurricane Idalia is on track to impact our area starting on Tuesday evening. Therefore, please continue watching the news to obtain updates and to take the necessary precautions to secure your home and to obtain emergency supplies. In addition, please check the outside of your unit (especially in your patio areas) and remove any loose items which may become projectiles in high winds.

We are also making preparations in advance of the storm for the community. The pool will stay closed until the storm has cleared and until the local authorities have determined it is safe to return everything back to normal. We will also need to open and secure the entrance and exit

gates so they are not damaged during high winds.

We want to ensure that you and your family are prepared for Hurricane Idalia. Here are some additional suggestions:

Please build an emergency kit with water, non-perishable food, a flashlight, first aid kit, personal hygiene items, cell phone chargers, copies of important papers, blankets, maps of the area and emergency contact information.

If you already have an emergency kit, make sure all food and water is consumable and important documents updated.

Make an evacuation plan.

Protect windows with storm shutters or invest in one-half inch marine plywood that is pre-cut to fit your doors and windows.
Please remember that you should

Please direct all concerns to the management company. For ARB requests, please go to the Association's website, www.jacksonparkcondos.com. Click on "Resident Services" then "Online Forms." Fill out and submit the form prior to making any exterior modifications to your home.

COMMUNITY MANAGER

William Carey Webb, LCAM
DWD Professional Management, LLC

info@dwdpm.com

407.251.2200 phone 800.759.1820 fax 9419 Tradeport Drive Orlando, FL 32827

Board of Directors

President: David Matzer

Vice President: Rosa Hernandez Secretary: Yohana Cadenas Treasurer: Itamar Da Silva not attach anything to the building. Only attach shutters/plywood to the frames of your doors and windows.

<u>Download the free Red Cross</u> <u>Emergency App</u> where you can get guidance from experts before, after, and throughout the event.

For further information about weather conditions please visit The National Hurricane Center and Central Pacific Hurricane Center.

We will continue to monitor Hurricane Idalia, and will provide updates to the community as needed. Please see the emergency numbers and information below if you need assistance.

Orange County Emergency Management: 407-836-9140

Orange County Individuals with Special Needs: 407-836-9319

Animal Services: 407-836-3111

Emergency Medical Services: 911

Finally, please be advised that the offices for DWD Professional Management will be closed tomorrow, Wednesday, August 30th for in person visits. We will be available by phone (407-251-2200) and email (info@dwdpm.com). We will return to the office on Thursday, August 31st.

If you have any questions or concerns, please contact the management office.

Take care, and stay safe.

Labor Day - DWD Offices Closed

Please be advised that the offices of DWD Professional Management will be closed on **Monday, September 4**th in observance of Labor Day. We hope everyone enjoys their Labor Day weekend!



New Upgraded Owner Access Platform -Tops Portal

We are pleased to announce that the owner online platform has been upgraded and we have sent you an invitation email to join the new platform to the email address on file with our office. This new platform will replace the previous online portal and will provide you with additional features and information. With your Internetenabled device, you will be able to view your current account balance, check your payment history, view your open records (violations, work orders, and service requests), view announcements and alerts for the community, link multiple properties under the same login, and more!

To ensure your privacy, only homeowners whose email address is on file have received a registration email. If you have not provided your email, please send your information to info@dwdpm.com and include your community's name and property address within the community. Once your email address has been opted into the system, you will receive an email to register. For security purposes, a return email will be sent to confirm you are the owner of that email account. The link to the new portal is as follows:

<u>Portal - Login</u> (goenumerate.com)

Please check your SPAM folder as it may be filtered automatically. After you click the link in the confirmation email you can create your password and your account will be registered. You will then be able to log into your account using your email address and the password you created when you registered. Please make sure to use Google Chrome which is the preferred web browser for the platform.

We encourage everyone to utilize the new on-line access platform in order to review your property account and obtain community information.

Parking in the Community

Please be advised due to the recent increase in the number of vehicles parking in the Jackson Park 1 and Jackson Park 2 communities, the Board would like to advise you of the following:

Please park your vehicles in your garage and driveway at all times.

If you have a guest or a third vehicle, please use one of the open parking spaces located on the Jackson Park 1 side of the community or on the Jackson Park 2 side of the community.

Again, every effort should be made to park in a designated parking spot, however, if you arrive home and find that there is no available parking on either side of the community for your guest or your third vehicle, the

Board will allow you to park directly in front of your unit on the street or at the end of the culde-sac on Corsican Street.
However, if you park on the street in front of your unit, you may NOT park on the grass or the sidewalk, in the fire lanes, or block any vehicle from entering or exiting their driveway. If you park at the end of the cul-de-sac on Corsican Street, you may NOT park in the fire lane.

We have informed the towing company that parking in front of the units on the street or at the end of the cul-de-sac (following the rules as stated above) will be

allowed for now until the issue with extra vehicles parking in the community is resolved.

If you have any questions, please call DWD Professional Management at 407-251-2200. Thank you for your cooperation.

Alligator Warning - Be Careful and Do Not Feed Alligators

It is important that all residents remember that in Florida alligators may be present in any body of water. Therefore, please always be aware of your surroundings and do not leave children or pets unattended near the water's edge.

Also, please be aware that it is against the law to feed alligators. Feeding alligators reduces their fear of humans, and this may have serious consequences for the people they encounter who do not bring them food.

If you see alligators in the area, you may report them to the Florida Fish and Wildlife Conservation Commission at the following number: 866-392-4286. You may also report alligator sightings to the management company so they may contact Florida Fish and Wildlife and provide authorization for the trapper to enter the property. If you have any questions or concerns, please call the management company.



Pool Access

If you need to obtain pool access for the community pool, please contact the management office at info@dwdpm.com or 407-251-2200. The management office will arrange a time for you to pick up your access card at their office located at 9419 Tradeport Drive, Orlando, Florida 32827. Pool access cards cost \$8.00 each.

Accepted methods of payment are check or money order made payable to Jackson Park COA.

Please bring the following with you to the management office in order to receive your pool access card:

Owners: You must bring a photo ID.

Renters: You must bring a photo ID and a copy of your current lease agreement.

Also, please be advised that the pool gate includes a child safety lock. Therefore, when you use your magnetic card to open the gate, please then pull up on the child safety lock (a knob located on the top right-hand side of the gate) in order to gain access. Please see picture on page 16 below showing the location of the child safety lock.

We have also placed a new sign on the pool gate showing the location of the child safety lock.

If you have any issues opening the gate, please contact the management office for further instructions.

Hurricane Season

Hurricane season began on Thursday, June 1st and will continue through the end of November. The National Oceanic and Atmospheric Administration is predicting a near normal season this year with between 12 to 17 total named storms (winds 39 mph or higher) of which 5-9 may become hurricanes (winds 74 mph or higher) including 1 to 4 major hurricanes (category 3, 4, or 5; with winds of 111 mph or higher). Therefore, please take the time now to prepare your home and your family for hurricane season. Please see the pages below for additional information about hurricane preparedness provided by HIG Insurance. The Federal Alliance for Safe Homes (FLASH) also issued a brochure for the hurricane season. Please use the following link to access this information:

https://hurricanestrong.org/wpcontent/uploads/2023/05/5-22-23-HurricaneStrong-Family-Guide-Guide.pdf.





Tax Information

The accounting firm, Cole & Associates, recently completed the Association's taxes for 2022, and a copy is available for your review. The Statement of Cash Flow for 2022 is also available at this time. If you would like to review these documents, please contact our management office by phone at 407-251-2200 or by email at info@dwdpm.com to make your request.

2023 Assessment Information Reminder

Please remember the new assessment amount is \$333.25 per month. If you have paid the incorrect amount, please make a payment for the difference as soon as possible. Notices were sent via email or regular mail to all residents who paid the incorrect amount. If you need to check your account balance, you may do so on the community's online portal or you may contact the management company.

2023 Budget Requests

If you are interested in obtaining the 2023 Budget for your community, please feel free to review the document on the community website using the following link:

<u>Budget - Jackson Park</u> <u>Condominium Association</u>

Garbage Pick-Up Schedule/No Recycles and No Bulk Waste Pick-Up

Please be advised of the following schedule for trash pick-up for the Jackson Park community:

Garbage Pick-up: Tuesdays and Fridays

The community's vendor for trash pick-up, Waste Pro, does not pick-up recycling or bulk items. All trash must be placed in storage containers and placed at the curb. Do not place items outside of your storage containers. If you have bulk items for pick-up, you will need to take these items directly to the local County dump location.

Please remember to place your storage containers out on the curb no earlier than 6 PM the night before collection, and return them to their proper storage places by 6 PM the day of collection.

If you have any questions about curbside collection, please

contact Waste Pro at 407-774-0800.

Gate Access Procedures

On page 8 of the newsletter please find a copy of the gate access form that you or your tenant will need to complete in order to obtain a gate remote. You or your tenant may also use this form to add or update your phone number and name in the call box.

Please be advised that gate remotes cost \$25.00 each. Please make your payments with either a check or money order made payable to Jackson Park COA. The gate access form and payments may be mailed to the management office at 9419 Tradeport Drive, Orlando, FL 32827 or you may visit the management office on Mondays-Fridays from 9 AM - 5 PM. An appointment is not required to purchase the gate remote at the management office, but management does suggest making an appointment so that the process takes less time when you arrive.

If you have any questions or concerns, please feel free to contact the management office at 407-251-200 or info@dwdpm.com.

Parking Regulations

Please be advised of the following parking policy for the Jackson Park Condominium Association.

The following vehicles are NOT permitted:

- Commercial vehicles (this includes cars/trucks with ladder racks, pipe racks, magnetic signs or lettering in the windows) Commercial vehicles are only permitted during daylight hours if they are furnishing goods and services to residents (i.e., plumbing services).
- Boats and campers, motor homes, trailers, and recreational vehicles.
- Vehicles without license plates or with expired license plates.
- Vehicles that are parked on the grass.
- Vehicles that are parked on the street between the hours of 12 AM – 6 AM.
- Vehicles that are double parked (parked behind cars which are parked in parking spaces or cars parked in more than one parking space).
- Vehicles parked in front of and/or blocking fire hydrants or parked in fire lanes.
- Clearly disabled and inoperable vehicles that have not moved for 72 hours or more.

All vehicles should be parked in designated parking spaces only. Residents and guests of Jackson Park 1 and Jackson Park 2 are permitted to park in any available marked parking space since the property is shared by both Associations.

It is important that these rules are followed as the Board has found that many people are still parking on the street after hours and in fire lanes. If you have received a letter of violation for this issue, please ensure that you follow the rules listed above. If you have questions regarding these rules, please contact the management office. The security services company will also be issuing citations for violations of the parking rules. Please move your vehicles if you receive these citations.

If your vehicle or the vehicle of a guest is towed due to a violation of the parking rules and regulations, you should contact **Universal Towing & Recovery** to resolve the situation.

Universal Towing & Recovery

206 6th Street, Lot 300 Orlando, Florida 32824 **Phone:** 407-816-0102

Fax: 407-816-0103

Email: <u>universaltowingremovals</u> (a) yahoo.com

We greatly appreciate your cooperation and assistance in this matter. If you have any questions or concerns regarding the parking policy, please contact the management office.

Use of Bouncy Houses

Please be advised that the use of bouncy houses in multi-family housing such as Jackson Park is **NOT** permitted. All of the outside areas belong to the Association and are considered common area property. If

someone were to get hurt, the Association could be held liable and the Association's insurance does not cover this activity. In addition, common area property could be destroyed or damaged. Therefore, bouncy houses are not permitted and should not be installed in any area within the community. Thank you for your cooperation and understanding.

Assessment Information and Payment Plans

Jackson Park Condominium currently has a monthly assessment of \$333.25 per month. Payments are due on the 1st of each month. Payments received after the 15th of each month will be assessed a \$25.00 late fee. Also, if there is a balance on the last day of the month, the account will accrue interest (January-December). There are several ways to make payments: by mail, online credit card/debit card/e-check, bill pay, or auto debit.

1. You may pay online through the Association's bank using a credit card, debit card, or e-check, as well as set-up ACH. The website is as follows: https://webvault. bbt.com/as/paymentservic es/start.aspx. You will need the following identification numbers in order to make these payments: Bill Pay Number, Serial Account Number, and Unit Number. You may find

- these numbers on your coupon booklet or you may contact the management company to obtain this information.
- 2. You may mail your payment at our offices located at 9419 Tradeport Drive Orlando, FL 32827. Please make sure that your check includes your name, account number, and property address.
- 3. You may mail you payment with the coupon to the processing office of the Association's Bank located at P.O. Box 628207 Orlando, FL 32862. Please make sure that your check includes your name, account number, and property address.
- 4. You may pay in person at any BB&T branch; however, you need to have the coupon for the branch employee to be able to process the payment.
- 5. You may make your payments through your bank as a bill pay. If you choose this option, you will need the following information:

Payee Account Number:
Your Bill Pay Number
Payment Payable to: Jackson
Park Condominium
Mailing Address: Jackson
Park COA
P.O. Box 628207
Orlando, FL 32862-8207

If you are experiencing financial difficulties or job loss, please contact our office to set-up a payment plan. It is very important that you contact us to discuss this matter. We cannot set-up a payment plan if we are not aware of your financial situation. We will make payment arrangements with owners who may need assistance in order to ease the financial impact as much as possible.

If you have any other questions or concerns regarding your account balance, please feel free to contact the management office at 407-251-2200 or at info@dwdpm.com.

Please Pick-up After Your Pets and Keep Pets on a Leash at All Times

We understand that many of the residents in our community are pet owners. Owning a pet is a wonderful experience for the "parent" and it brings many joys to you as well. However, having a 4-legged addition to your family also brings many responsibilities. If your new bundle of joy happens to be a dog, then one of the responsibilities is picking up after your pet. When you live in a community, you cannot just let your dog out and then close the door. Your pet must be on a leash at all times, and any pet waste MUST be picked up and

disposed of in a waste

receptacle. This is not only a community rule; it is an Orange County ordinance as well. The Association has installed several doggy stations throughout the community for your convenience. Please use these receptacles to dispose of any dog waste. Dog waste is a hazardous substance and causes damage to grass and may spread illnesses to others. If you see a dog unattended within the community, please notify Orange County Animal Control at the following number: 407-836-3111. Thank you for your understanding and cooperation in this matter.

Architectural Review Change Procedures

It has come to our attention that some homeowners are not familiar with the steps of the Architectural Review process. That is quite understandable. We would like to take this opportunity to help anyone in our community better understand this process.

If you are going to make any changes to the exterior of your property, then you will need to fill out the Architectural Review Board (ARB) application. An application must be completed and approved by the Board of Directors before any project may begin.

These applications will always be available on your community's website and they are included in this monthly newsletter (please see below). Please follow the

instructions on the form and submit all of the required documents for your requested change. When you are submitting an application to the ARB remember to include the following:

- 1. Two (2) copies of the property survey that show the location of the proposed changed, alteration, renovation or addition.
- 2. Two (2) drawings of your plan(s).
- 3. Two (2) copies of color samples, if applicable.

Please note that applications submitted without two (2) copies of the survey, drawing, or color sample will be considered incomplete. If an application is incomplete, it will not be processed and will be returned to you.

If you have any questions, please call us at 407-251-2200, and we will be happy to assist you. Also note that management does NOT approve or deny any of these requests. We collect the applications and then submit them to the community's Architectural Review Board (ARB). The ARB is a group of volunteer homeowners who review the applications and approve or deny the applications based on your community's written criteria. Per Florida Statutes, this process may take up to 30 days.

As soon as the Board makes a decision, we will mail you a letter of approval or denial. Please make sure you do not proceed with any improvements until you

receive your letter of approval. I hope this helps everyone understand the Architectural Review process a little better. If this still leaves you with any questions, please feel free to contact our office.



JACKSON PARK CONDOMINIUM ASSOCIATION, INC.

MAIL OR FAX FORM TO: 9419 Tradeport Drive, Orlando, FL 32827 Phone: 407-251-2200 | Fax: 800-759-1820 | Email: info@dwdpm.com

GATE ACCESS FORM

This form will be used to set up your information into the community's gate system. Please fill out the information below and send to the Association by mail, fax, or email. You may also use this form to request a directory code and/or remote and to report problems with your gate access devices.

As a new owner, you will be provided two (2) pre-activated gate remotes and one (1) pre-activated pool gate card at no charge. Additional entrance gate remotes are \$25.00 each and pool key sets are \$8.00 each.

Please indicate below if you need to obtain a directory code, remote, pool key set or if you need to report a problem with you device.
Set up new directory code Set up new remote(s) Set up new pool key Report a problem
All residents are included in the directory at the gate. Your visitors will use the call box at the gate to dial your telephone number for access. Please press "9" on your telephone keypad to open the gate for your visitors. Please include this numbe in the space indicated below.
If you would like your name to be excluded completely from the directory box, please check here:
Date:
Homeowner Name (Last, First):
Tenant Name (if applicable):
Property Address:
Mailing Address:
Property Telephone Number (including area code):(This will be the number called from the gate to your home)
Alternate Telephone Number:
E-mail Address:
Entrance Gate Remote Request – Please indicate the number of remotes needed. You may purchase additional remotes for \$25.00 each. Please make your check or money order payable to: Jackson Park COA.
Number of Gate Remotes Requested
Pool Gate Card Request - Please indicate the number of pool key sets needed. You may purchase additional pool key sets for \$8.00 each. Please make your check or money order payable to: Jackson Park COA .
Number of Pool Key Sets Requested
Problem with your device – Please describe the problem that you are having with your device below.

Community Services Phone Numbers

Emergency: Fire, Police, Medical Emergency: 911 Law Enforcement: Orange County Sheriff's Dept. (Non-407-836-4357 Emergency): **Utilities:** Orange County Utilities: 407-836-5515 **Chamber of Commerce:** Orlando Chamber of Commerce: 407-425-1234 Miscellaneous: Orange County Public Schools: 407-317-3200 Orange County Office of Emergency 407-836-9140 Management: Orange County Health Department: 407-858-1400 Florida Poison Information Center: 800-222-1222 Orange County Public Library: 407-836-7390 Social Security Administration: 800-772-1213 Orange County 407-836-2070 Voters' Registration Office: Orange County Animal Services: 407-836-3111

JACKSON PARK CONDOMINIUM ASSOCIATION, INC.

MAIL OR EMAIL FORM TO: 9419 Tradeport Drive, Orlando, FL 32827 PHONE: 407-251-2200 FAX: 800-759-1820 EMAIL: info@dwdpm.com

			ARD (ARB) APPLICATION	
Owner Name:				
Property Address: Mailing Address:				
Phone(s) Home:	Work			
In Accordance with the Declarat	ion of Covenants Condit	ions and Restr	ictions and the Association'	s Rule and Regulations, Installation
must conform to this approval a			recions and the 7 issociation.	s reale and regulations, installation
I hereby request consent to make	9		novations and lor additions t	o my property.
() Fence () Swimming				
() Patio () Exterior C				
Description:				
Attach two (2) copies of the p	property survey that she	ows the locat	ions of the proposed char	nge, alteration, renovation or
addition.				
Attach two (2) drawings of yo	our plan(s). Atta	ach two (2) co	olor samples, if applicable	
				color sample will be considere
incomplete. If an application	•	-	sed and will be returned	to you.
I hereby understand and agre				
				e 60 days from the approval da
·	k. If not, then you must			
		nmenced and	I will be done in a profess	ional manner by a licensed
contractor or myself.				
All work will be perfo residents.	rmed timely and in a m	nanner that w	vill minimize interference	and inconvenience to other
 I assume all liability a result from performa 		for any and a	I damages to other lots a	nd/or common area, which may
	or the conduct of all pe	ersons, agent	s, contractors, subcontrac	ctors and employees who are
		icable federal	. state and local laws, cod	les, regulations and requiremen
			governmental permits an	
				n to the Association. A decision
	•	-	• • • • • • • • • • • • • • • • • • • •	oplication is either approved or
denied.	ay tame up to so dayor.			, p
ALL HOMEOWNERS ARE RESP	PONSIBLE FOR FOLLOW	ING THE RUI	ES AND GUIDELINES OF TH	HEIR ASSOCIATION WHEN
MAKING ANY EXTERIOR MOD		NO THE NOE	LS / IIVD GOIDELINES OF TI	TETT / 1030 CI/ TTOTA WITE IT
Signature of Owner(s):			Date:	
Signature of Owner(3).		lot Write Bel		
This Application is hereby:) Denied	
			•	
Comments:				

Date Received _____ Mailed to Assoc. _____ Mailed to Owner ____

HURRICANE PREPAREDNESS PLAN



Supply Kit Checklist

Water	For The Home	
☐ One gallon of drinking water	☐ Cooler for Ice and food storage	☐ Smoke detectors
per person per day for at least three to seven days	☐ Flashlights with extra batteries or	☐ Carbon-monoxide detectors
☐ One gallon of water for each person per day for cooking	hand-crank flashlights Battery or solar powered lanterns Battery powered NOAA	 ☐ Two-way radio if power, terrestriatelephone and cell towers fail ☐ Fire extinguisher
and personal hygiene	☐ Weather radio with extra batteries	•
□ Don't forget water for your pets!	or hand-crank radio	resealable plastic bag to store
Ice	☐ Car charger for mobile phone	important papers like insurance, medical, bank, or
☐ Freeze water in zip-type freezer bags and two-liter soda jugs	☐ Battery operated digital TV with car charger adapter	Social Security documents/ numbers
☐ Fill coolers with ice. Ice can be used to preserve food once the	☐ Grill with extra propane, charcoal, or sterno (Outdoor Use Only)	□ Cash (without power, credit cards are unusable)
power goes out	Matches in waterproof container or butane starter for grill	☐ First Aid Kit
Food	☐ Paper plates/bowls/cups, plastic eating utensils, napkins, paper	☐ Two weeks supply of prescription drugs
□ Non-perishable packaged or canned food to last at least	towels, moist towelettes	☐ Two weeks supply of vitamins
three to seven days	☐ Manual can opener and	Over the counter pain reliever
☐ Ready-to-eat canned meats,	bottle opener	☐ Antibacterial hand soap
fruits and vegetables: • Canned or boxed juice	☐ Cleaning supplies	☐ Toilet paper
Canned or boxed juice Canned or boxed milk	□ Non-scented liquid household chlorine bleach or water	☐ Plastic garbage bags ☐ Mosquito repellent
• Cereal	purification tablets	☐ Sunscreen
• Soup	☐ Work gloves	☐ Toiletries/Hygiene items
Peanut butter and Jelly,	□ Duct tape	_ roncaries, rijgrene nems
granola bars, trail mix • Instant coffee or tea	□ Heavy-duty outdoor extension cords	Health Essentials □ Documentation, license
Dried fruits and nuts Broad, graskers and sockies	☐ Waterproof tarps	□ Non-perishable food
 Bread, crackers and cookies Raw Vegetables 	□ Plastic sheeting	☐ Medications
• Fresh fruit	□Rope	□ Water
Special food for babies and the elderly	□ Basic tool kit □ Corded phone	

THURRICANE PREPAREDNESS PLAN



Your First Aid Kit

A first aid kit should be kept in the home and each automobile and should include:

□ Sterile adhesive bandages
□ Sterile gauze pads
☐ Hypoallergenic adhesive tape
□ Triangular bandages (3)
□ Sterile roller bandages, antibiotic ointment, scissors, tweezers, needle, moistened towelettes, antiseptic, thermometer, tongue blades (2)
□ Tube of petroleum jelly or other lubricant
☐ Assorted sizes of safety pins
□ Cleansing agent/soap
□ Latex gloves (2 pairs)
Sunscreen
□ Bug repellent
☐ Aspirin or non-aspirin pain reliever, anti-diarrhea medication, antacid
☐ Bottled water and other fluids







Hurricane Family Preparedness

☐ Hold a family meeting
□ Discuss the hazards of hurricanes. Encourage children to talk about their fears and explain some of the things you'll be doing to keep everyone safe. Start a written list of things you'll need to take care of and encourage everyone in the family to contribute their ideas.
□ Discuss whether you'll need to evacuate
□ Determine whether you live in an evacuation zone and, if so, where you will go if an evacuation order is given. Going to a family or friend's house or hotel outside the evacuation area is your best choice. If you choose to go out of town, do so well in advance of the storm. Since shelters provide for only basic needs, this should be your choice of last resort.
☐ Ensure your assets are protected
□ Inventory your home possessions and videotape or photograph items of value. Review your insurance policies to ensure you have adequate coverage.
☐ Assess your home for vulnerable areas
☐ Do a walk-through of your home and property to evaluate your roof, windows, garage door, landscaping, etc. and determine what actions you will take.
☐ Make a plan to protect your vehicles
□ Decide where you will store or park your vehicle, boat or RV. Check your vehicle insurance policy and keep it in the same safe place as your homeowner's policy.
□ Secure your home
□ Decide what actions you will need to take to protect your home and your property (shutters, generator, trim trees), and to keep as comfortable as possible during recovery.
☐ Discuss whether anyone in your home is elderly or has special needs and, if so, make

HURRICANE PREPAREDNESS PLAN



Hurricane Family Preparedness

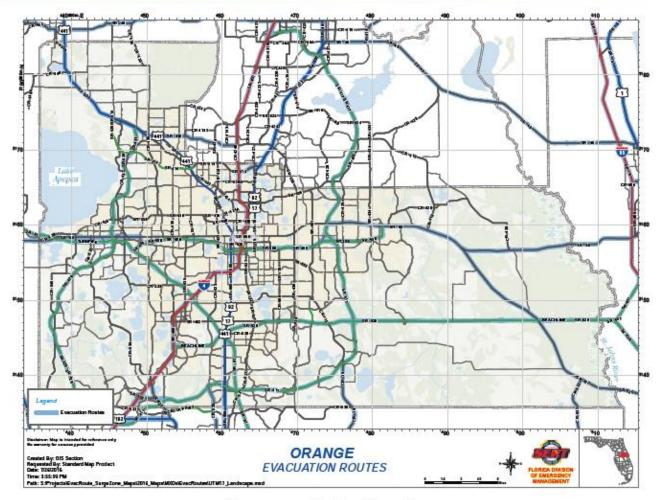
	have to evacuate. If appropriate, plan for large animals such as horses
	Gather your supplies
	Determine your family's food, water and medical needs and assemble your hurricane kit according to those needs (see sidebar for essential items to include)
	Notify others of your plan
	Let family or friends know what your hurricane plan is so they can check on you in the aftermath of the storm. Establish an out-of-town contact
	Plan ahead for the possibility of becoming separated from your family and friends, whether it is a personal emergency or a larger-scale disaster
	Start by designating a single, out-of-town contact that your family or household members can call, e-mail or text message should a disaster occur. If local phone service is overwhelmed, it may be easier to call outside the area. Your contact should be aware that they are your family's designated contact
	All of your loved ones should agree to call the out-of town contact to report their whereabouts and welfare
	Regular contact with your designated person will help to keep everyone informed. After initial contact and depending on the circumstances, you might set a specific check-in time
	When telephone lines are busy, e-mails or text messages may go through when calls cannot
_	Create an emergency contact list; include phone numbers and e-mail addresses for your designated out-of-town contact, loved ones, neighbors and other emergency numbers such as police, fire and your physician
	Make copies of the list for every family member and print a copy to keep by the phone and with your emergency supplies
	Make sure to secure outside structures and get all outside items and bring everything inside including patio chairs, grills potted plants and balcony items

□ Dotarming how you will address your not's needs and make a plan for your not in case you

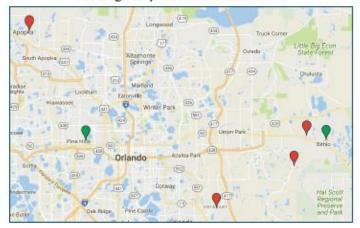
MURRICANE PREPAREDNESS PLAN

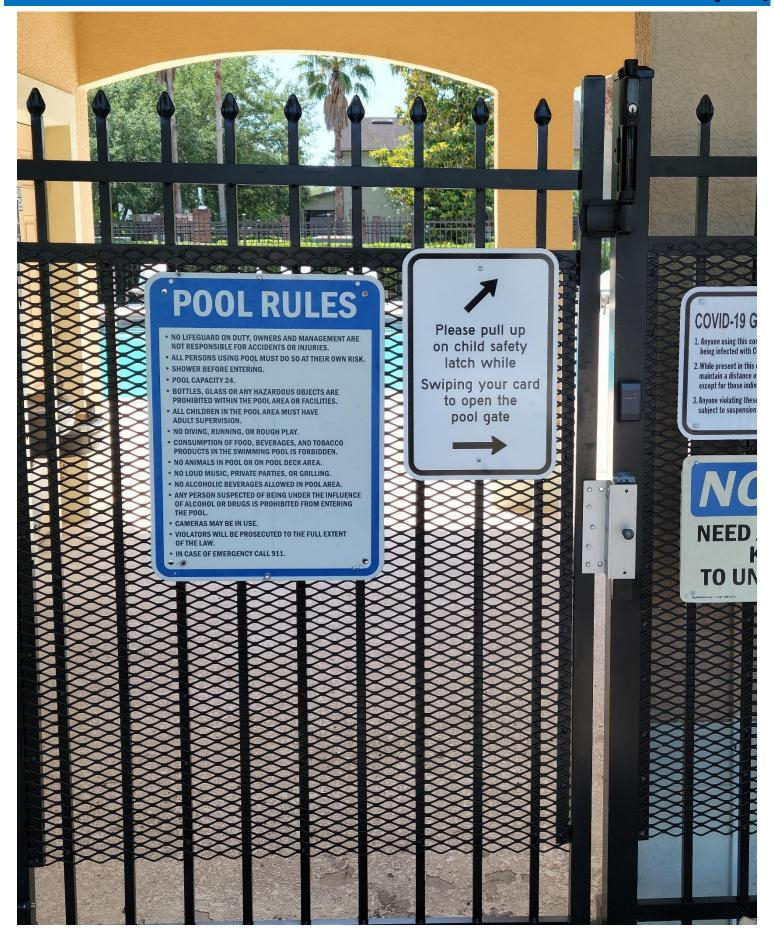


Orange County Evacuation Zones



Emergency Shelter Locations





August and September 2023

Sunday	Monday	Tuesday	Wednesday	Thursday	Friday	Saturday
August		1 Garbage/Trash Pick-Up Monthly Assessment Due	2	3	4 Garbage/Trash Pick-Up	5
6	7	8 Garbage/Trash Pick-Up	9	First Day of School Good luck, Students!	11 Garbage/Trash Pick-Up	12
13	14	15 Garbage/Trash Pick-Up Grace Period Ends for Monthly Assessment	16	17	18 Garbage/Trash Pick-Up	19
20	21	22 Garbage/Trash Pick-Up	23	24	25 Garbage/Trash Pick-Up	26
27	28	29 Garbage/Trash Pick-Up	30 DWD Office - In Person Visits Closed	31		
Sunday	Monday	Tuesday	Wednesday	Thursday	Friday	Saturday
September					1 Garbage/Trash Pick-Up Monthly Assessment Due	2
3	Labor Day DWD Offices Closed	5 Garbage/Trash Pick-Up	6	7	8 Garbage/Trash Pick-Up	9
10	Patriot Day Person person in of those we had on 1/11 Women you peace on Patriot Day and shows	12 Garbage/Trash Pick-Up	13	14	Garbage/Trash Pick-Up Grace Period Ends for Monthly Assessment Rosh Hashanah	16
17	18	19 Garbage/Trash Pick-Up	20	21	22 Garbage/Trash Pick-Up	23 Beginning of Fall
Yom Kippur	25	26 Garbage/Trash Pick-Up	27	28	29 Garbage/Trash Pick-Up	30

Please visit your community website at:

www.jacksonparkcondos.com