

Jackson Park Condominium Association

August 2022 Newsletter

Suggested Security Measure

The Board would like to remind residents to turn on front/back patio lights as an added security measure each evening. Burglars do not like to be seen, therefore, leaving these lights on at night helps prevent these types of crimes.



Labor Day – DWD Offices Closed

Please be advised that the offices for DWD Professional Management will be closed on **Monday, September 5, 2022** in observance of the Labor Day holiday. We wish everyone a happy and safe holiday!



Pool Closed – Gate Repair Needed

Please be advised that the pool is currently closed. The pool gate was damaged earlier this week and needs to be repaired in order for the pool to be reopened. ACT will be on property later this week to complete the needed repair. Therefore, we are hopeful that the pool will be reopened in time for the Labor Day weekend. We will keep you posted regarding this matter via Constant Contact. Please direct all concerns to the management company. For ARB requests, please go to the Association's website, <u>www.jacksonparkcondos.com</u>. Click on "Resident Services" then "Online Forms." Fill out and submit the form prior to making any exterior modifications to your home.

COMMUNITY MANAGER William Carey Webb, LCAM DWD Professional Management, LLC

info@dwdpm.com

407.251.2200 phone 800.759.1820 fax 9419 Tradeport Drive Orlando, FL 32827

Board of Directors

President: David Matzer **Vice President:** Rosa Hernandez **Secretary:** Yohana Cadenas **Treasurer:** Itamar Da Silva

Hurricane Season

Hurricane season began Wednesday, June 1st and will continue through the end of November. The National Oceanic and Atmospheric Administration is predicting an above normal hurricane season this year with between 14 to 20 named storms (winds 39 mph or higher) of which 6-10 may become hurricanes (winds 74 mph or higher). Therefore, please take the time now to prepare your home and your family for hurricane season. Please see the pages below for additional information about hurricane preparedness provided by HIG Insurance. The Florida Attorney General also issued a hurricane quide for all Florida residents. Please use the link below to access this information:

Hurricane Preparedness Guide



Security Concerns

Please be advised that we have received recent reports of young adults loitering near units. In one instance, the individuals attempted to break into the unit. Therefore, please ensure that you lock all windows and doors and that you take precautions to secure your property. We have also informed the security company to be on the lookout for these individuals during their patrols. If you see any suspicious activity or individuals in the community, please contact the Orange County Sheriff's Department at (407) 836-4357 or 911 to report these activities. If you notice anyone or anything suspicious within the community, it is important that you call and report the issue.

Garbage Pick-Up Schedule/No Recycles and No Bulk Waste Pick-Up

Please be advised of the following schedule for trash pick-up for the Jackson Park community:

Garbage Pick-up: Tuesdays and Fridays

The community's vendor for trash pick-up, Waste Pro, does not pick-up recycling or bulk items. All trash must be placed in storage containers and placed at the curb. Do not place items outside of your storage containers. If you have bulk items for pick-up, you will need to take these items directly to the local County dump location.

Please remember to place your storage containers out on the curb no earlier than 6 PM the night before collection, and return them to their proper storage places by 6 PM the day of collection.

If you have any questions about curbside collection, please

contact Waste Pro at 407-774-0800.

2022 Assessment Information Reminder

Please remember the assessment amount is \$290.00 per month. If you have paid the incorrect amount, please make a payment for the difference as soon as possible. Notices were sent via email or regular mail to all residents who paid the incorrect amount. If you need to check your account balance, you may do so on the community's online portal or you may contact the management company.

Gate Access Procedures

The Board of Directors changed the policy for purchasing gate remotes. The previous policy only allowed owners to purchase gate remotes. However, the Board decided to allow tenants to purchase remotes as well as long as a valid lease with the owner is provided. Therefore, we ask owners to inform their tenants of this policy change so remotes may be purchased at the management office if needed.

For your convenience, on page 7 please find a copy of the gate access form that you or your tenant will need to complete in order to obtain a gate remote. You or your tenant may also use this form to add or update your phone number and name in the call box.

IACKSON PARK CONDOMINIUM ASSOCIATION

Please be advised that gate remotes cost \$25.00 each. Please make your payments with either a check or money order made payable to Jackson Park COA. The gate access form and payments may be mailed to the management office at 9419 Tradeport Drive, Orlando, FL 32827 or you may visit the management office on Mondays-Fridays from 9 AM - 5 PM. An appointment is not required to purchase the gate remote at the management office, but management does suggest making an appointment so that the process takes less time when you arrive.

If you have any questions or concerns, please feel free to contact the management office at 407-251-200 or info@dwdpm.com.

Parking Regulations

Please be advised of the following parking policy for the Jackson Park Condominium Association. The following vehicles are NOT permitted:

- Commercial vehicles (this includes cars/trucks with ladder racks, pipe racks, magnetic signs or lettering in the windows) Commercial vehicles are only permitted during daylight hours if they are furnishing goods and services to residents (i.e., plumbing services).
- Boats and campers, motor homes, trailers, and recreational vehicles.

- Vehicles without license plates or with expired license plates.
- Vehicles that are parked on the grass.
- Vehicles that are parked on the street between the hours of 12 AM – 6 AM.
- Vehicles that are double parked (parked behind cars which are parked in parking spaces or cars parked in more than one parking space).
- Vehicles parked in front of and/or blocking fire hydrants or parked in fire lanes.

Clearly disabled and inoperable vehicles that have not moved for 72 hours or more.

All vehicles should be parked in designated parking spaces only. Residents and guests of Jackson Park 1 and Jackson Park 2 are permitted to park in any available marked parking space since the property is shared by both Associations.

It is important that these rules are followed as the Board has found that many people are still parking on the street after hours and in fire lanes. If you have received a letter of violation for this issue, please ensure that you follow the rules listed above. If you have questions regarding these rules, please contact the management office.

The new security services company will also be issuing citations for violations of the parking rules. Please move your vehicles if you receive these citations.

If your vehicle or the vehicle of a guest is towed due to a violation of the parking rules and regulations, you should contact **Universal Towing & Recovery** to resolve the situation.

Universal Towing & Recovery 206 6th Street, Lot 300 Orlando, Florida 32824 Phone: 407-816-0102 Fax: 407-816-0103 Email: <u>universaltowingremovals</u> @yahoo.com

We greatly appreciate your cooperation and assistance in this matter. If you have any questions or concerns regarding the parking policy, please contact the management office.

2022 Budget Requests

If you are interested in obtaining the 2022 Budget for your community, please feel free to review the document on the community website using the following link:

Budget – Jackson Park Condominium Association

Towing Company

Please be advised that the towing company for the community is **Universal Towing & Recovery**. Please see their address and contact information below:

Universal Towing & Recovery 206 6th Street, Lot 300 Orlando, Florida 32824 Phone: 407-816-0102 Fax: 407-816-0103 Email: <u>universaltowingremovals</u> @yahoo.com

Pool Access

If you need to obtain pool access for the community pool, please contact the management office at info@dwdpm.com or 407-251-2200. The management office will arrange a time for you to pick up your access card at their office located at 9419 Tradeport Drive, Orlando, Florida 32827. Pool access cards cost \$8.00 each.

<u>Accepted methods of payment are</u> <u>check or money order made</u> payable to Jackson Park COA.

Please bring the following with you to the management office in order to receive your pool access card:

<u>Owners</u>: You must bring a photo ID.

<u>Renters</u>: You must bring a photo ID and a copy of your current lease agreement.

Use of Bouncy Houses

Please be advised that the use of bouncy houses in multi-family housing such as Jackson Park is <u>NOT</u> permitted. All of the outside areas belong to the Association and are considered common area property. If someone were to get hurt, the Association could be held liable and the Association's insurance does not cover this activity. In addition, common area property could be destroyed or damaged. Therefore, bouncy houses are not permitted and should not be installed in any area within the community. Thank you for your cooperation and understanding.

Owner Access Platform

Please be advised that you may utilize an online owner access portal where you may login to manage your account and access community documents. With your Internet-enabled device, you are able to view your current account balance, check your payment history, view your open records and more!

To ensure your privacy, only homeowners whose email address is on file have already received a registration email. If you have not already provided your email, please email your information to

info@dwdpm.com and include your community's name, address within the community, and the email address you want on file. This extra step is designed for the safety of your personal information because it allows us to verify each homeowner. Once your email address has been opted into the system, you will receive an email to register. For security purposes, a return email will be sent to confirm you are the owner of that email account.

If you received the registration email but the time has expired and you are in need of a new registration email, please contact our office by email at <u>info@dwdpm.com</u> with your request. Please make sure to include the email address you want us to use and we process a new registration email for you.

Please check your SPAM folder as it may be filtered automatically. After you click the link in the confirmation email you can create your password and your account will be registered. You will then be able to log into your account using your email address and the password you created when you registered. <u>Please</u> <u>make sure to use Google Chrome</u> <u>which is the preferred web</u> <u>browser for the platform.</u>

We encourage everyone to utilize the new on-line access platform at

https://owner.topssoft.com/DWD ProfessionalManagement/Accoun t/Login in order to review your account balance and obtain information. Please let us know if have not received your invitation to join the platform, and we will help you set-up your account.

Assessment Information and Payment Plans

Jackson Park Condominium currently has a monthly assessment of \$290.00 per month. Payments are due on the 1st of each month. Payments received after the 15th of each month will be assessed a \$25.00 late fee. Also, if there is a balance on the last day of the month, the account will accrue interest (January-December). **There are several ways to make**

payments: by mail, online credit card/debit card/e-check, bill pay, or auto debit.

- 1. You may pay online through the Association's bank using a credit card, debit card, or e-check, as well as set-up ACH. The website is as follows: https://webvault. bbt.com/as/paymentservic es/start.aspx. You will need the following identification numbers in order to make these payments: Bill Pay Number, Serial Account Number, and Unit Number. You may find these numbers on your coupon booklet or you may contact the management company to obtain this information.
- You may mail your payment at our offices located at 9419 Tradeport Drive Orlando, FL 32827. Please make sure that your check includes your name, account number, and property address.
- You may mail you payment with the coupon to the processing office of the Association's Bank located at P.O. Box 628207 Orlando, FL 32862. Please make sure that your check includes your name, account number, and property address.
- 4. You may pay in person at any BB&T branch; however, you need to have the coupon for the branch employee to be

able to process the payment.

5. You may make your payments through your bank as a bill pay. If you choose this option, you will need the following information:

Payee Account Number:

Your Bill Pay Number **Payment Payable to:** Jackson Park Condominium **Mailing Address:** Jackson Park COA P.O. Box 628207 Orlando, FL 32862-8207

If you are experiencing financial difficulties or job loss, please contact our office to set-up a payment plan. It is very important that you contact us to discuss this matter. We cannot set-up a payment plan if we are not aware of your financial situation. We will make payment arrangements with owners who may need assistance in order to ease the financial impact as much as possible.

If you have any other questions or concerns regarding your account balance, please feel free to contact the management office at 407-251-2200 or at info@dwdpm.com.

Please Pick-up After Your Pets and Keep Pets on a Leash at All Times

We understand that many of the residents in our community are pet owners. Owning a pet is a wonderful experience for the "parent" and it brings many joys to you as well. However, having a 4-legged addition to your family also brings many responsibilities.

If your new bundle of joy happens to be a dog, then one of the responsibilities is picking up after your pet. When you live in a community, you cannot just let your dog out and then close the door. Your pet must be on a leash at all times, and any pet waste MUST be picked up and disposed of in a waste receptacle. This is not only a community rule; it is an Orange County ordinance as well. The Association has installed several doggy stations throughout the community for your convenience. Please use these receptacles to dispose of any dog waste. Dog waste is a hazardous substance and causes damage to grass and may spread illnesses to others. If you see a dog unattended within the community, please notify Orange County Animal Control at the following number: 407-836-3111. Thank you for your understanding and cooperation in this matter.

Architectural Review Change Procedures

It has come to our attention that some homeowners are not familiar with the steps of the Architectural Review process. That is quite understandable. We would like to take this opportunity to help anyone in our community better understand this process.

If you are going to make any changes to the exterior of your property, then you will need to fill out the Architectural Review Board (ARB) application. An application must be completed and approved by the Board of Directors before any project may begin.

These applications will always be available on your community's website and they are included in this monthly newsletter (please see below). Please follow the instructions on the form and submit all of the required documents for your requested change. When you are submitting an application to the ARB remember to include the following:

 Two (2) copies of the property survey that show the location of the proposed changed, alteration, renovation or addition.
Two (2) drawings of your plan(s).
Two (2) copies of color

samples, if applicable.

Please note that applications submitted without two (2) copies of the survey, drawing, or color sample will be considered incomplete. If an application is incomplete, it will not be processed and will be returned to you.

If you have any questions, please call us at 407-251-2200, and we will be happy to assist you. Also note that management does NOT approve or deny any of these requests. We collect the applications and then submit them to the community's Architectural Review Board (ARB). The ARB is a group of volunteer homeowners who review the applications and approve or deny the applications based on your community's written criteria. Per Florida Statutes, this process may take up to 30 days.

As soon as the Board makes a decision, we will mail you a letter of approval or denial. Please make sure you do not proceed with any improvements until you receive your letter of approval. I hope this helps everyone understand the Architectural Review process a little better. If this still leaves you with any questions, please feel free to contact our office





August 2022

JACKSON PARK CONDOMINIUM ASSOCIATION, INC.

MAIL OR FAX FORM TO: 9419 Tradeport Drive, Orlando, FL 32827 Phone: 407-251-2200 | Fax: 800-759-1820 | Email: info@dwdpm.com

GATE ACCESS FORM

This form will be used to set up your information into the community's gate system. Please fill out the information below and send to the Association by mail, fax, or email. You may also use this form to request a directory code and/or remote and to report problems with your gate access devices.

As a new owner, you will be provided two (2) pre-activated gate remotes and one (1) pre-activated pool gate card at no charge. Additional entrance gate remotes are \$25.00 each and pool key sets are \$8.00 each.

Please indicate below if you need to obtain a directory code, remote, pool key set or if you need to report a problem with your device.



Report a problem

All residents are included in the directory at the gate. Your visitors will use the call box at the gate to dial your telephone number for access. Please press "9" on your telephone keypad to open the gate for your visitors. Please include this number in the space indicated below.

If you would like your name to be excluded completely from the directory box, please check here:

Date:
Homeowner Name (Last, First):
Tenant Name (if applicable):
Property Address:
Mailing Address:
Property Telephone Number (including area code): (This will be the number called from the gate to your home)
Alternate Telephone Number:
E-mail Address:
Entrance Gate Remote Request – Please indicate the number of remotes needed. You may purchase additional remotes for \$25.00 each. Please make your check or money order payable to: Jackson Park COA.
Number of Gate Remotes Requested
Pool Gate Card Request - Please indicate the number of pool key sets needed. You may purchase additional pool key sets for \$8.00 each. Please make your check or money order payable to: Jackson Park COA .
Number of Pool Key Sets Requested

Problem with your device – Please describe the problem that you are having with your device below.

SYMPTOMS OF CORONAVIRUS DISEASE 2019

Patients with COVID-19 have experienced mild to severe respiratory illness.





CUTERSTA MAND 70, 7020, 12:5876

cdc.gov/COVID19-symptoms

Community Services Phone Numbers

Emergency:

Fire, Police, Medical Emergency:	911

Law Enforcement:

Orange County Sheriff's Dept. (Non-	407-836-4357
Emergency):	

Utilities:

Orange County Utilities:	407-836-5515		

Chamber of Commerce:

Orlando Chamber of Commerce:	407-425-1234

Miscellaneous:

Orange County Public Schools:	407-317-3200		
Orange County Office of Emergency Management:	407-836-9140		
Orange County Health Department:	407-858-1400		
Florida Poison Information Center:	800-222-1222		
Orange County Public Library:	407-836-7390		
Social Security Administration:	800-772-1213		
Orange County Voters' Registration Office:	407-836-2070		
Orange County Animal Services:	407-836-3111		

JACKSON PARK CONDOMINIUM ASSOCIATION, INC.

MAIL OR EMAIL FORM TO: 9419 Tradeport Drive, Orlando, FL 32827 PHONE: 407-251-2200 FAX: 800-759-1820 EMAIL: info@dwdpm.com

ARCHITECTURAL REVIEW BOARD (ARB) APPLICATION

Owner Name:		Tenant Nam	e:		
Property Addres	55:				
Mailing Address	:				
Phone(s) Home:	5		cE-mail:		
In Accordance w	vith the Declaration of Co	venants, Conditions and Rest	rictions and the Association's	Rule and Regulations, Installa	ation
must conform to	o this approval and the As	ssociation's guidelines.			
I hereby request	consent to make the foll	owing changes, alteration, re	novations and /or additions to	o my property.	
() Fence	() Swimming Pool	() Lawn Ornament	() Screen Enclosure	() Landscaping	
() Patio	() Exterior Color	() Lawn Replacement	() Other		
Description:					

Attach two (2) copies of the property survey that shows the locations of the proposed change, alteration, renovation or addition.

Attach two (2) drawings of your plan(s). Attach two (2) color samples, if applicable.

NOTE: Applications submitted by fax or without two (2) copies of the survey, drawing, or color sample will be considered incomplete. If an application is incomplete, it will not be processed and will be returned to you.

I hereby understand and agree to the following conditions.

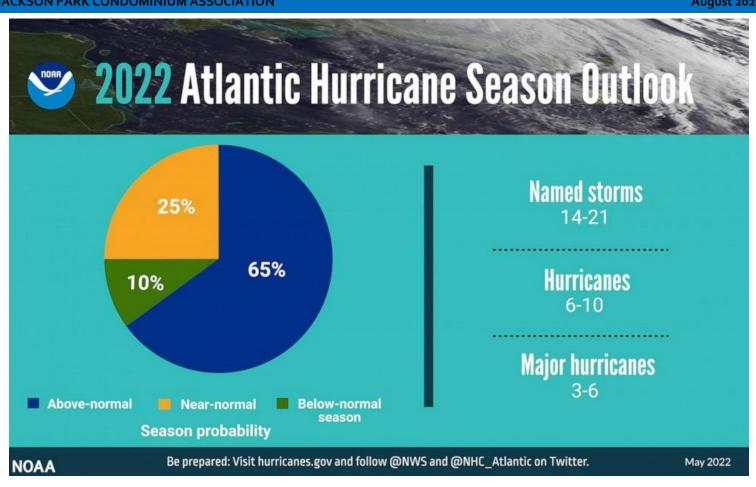
- 1. No work will begin until written approval is received from the Association. You have 60 days from the approval date to complete the work. If not, then you must reapply for ARB approval.
- 2. All work will be done expeditiously once commenced and will be done in a professional manner by a licensed contractor or myself.
- 3. All work will be performed timely and in a manner that will minimize interference and inconvenience to other residents.
- 4. I assume all liability and will be responsible for any and all damages to other lots and/or common area, which may result from performance of this work.
- 5. I will be responsible for the conduct of all persons, agents, contractors, subcontractors and employees who are connected with this work.
- 6. I am responsible for complying with all applicable federal, state and local laws, codes, regulations and requirements in connection with this work. I will obtain any necessary governmental permits and approval for the work.
- Upon receipt DWD Professional Management, LLC will forward the ARB Application to the Association. A decision by the Association may take up to 30 days. I will be notified in writing when the application is either approved or denied.

Date:

ALL HOMEOWNERS ARE RESPONSIBLE FOR FOLLOWING THE RULES AND GUIDELINES OF THEIR ASSOCIATION WHEN MAKING ANY EXTERIOR MODIFICATIONS.

Signature of Owner(s):

DO Not Write Below This Line					
This Application is hereby:	() Approved	() Denied			
Date:		Signature:			
Commenter					
Date Received	Mailed	to Assoc	Mailed to Owner		



ACKSON PARK CONDOMINIUM ASSOCIATION

August 2022



Supply Kit Checklist

Water

- One gallon of drinking water per person per day for at least three to seven days
- One gallon of water for each person per day for cooking and personal hygiene
- Don't forget water for your pets!

Ice

- Freeze water in zip-type freezer bags and two-liter soda jugs
- Fill coolers with ice. Ice can be used to preserve food once the power goes out

Food

- Non-perishable packaged or canned food to last at least three to seven days
- Ready-to-eat canned meats, fruits and vegetables:
 - Canned or boxed juice
 - Canned or boxed milk
 - Cereal
 - Soup
 - Peanut butter and jelly, granola bars, trail mix
 - Instant coffee or tea
 - Dried fruits and nuts
 - Bread, crackers and cookies
 - Raw Vegetables
 - Fresh fruit
 - Special food for babies and the elderly

For The Home

- Cooler for ice and food storage
- Flashlights with extra batteries or hand-crank flashlights
- Battery or solar powered lanterns
- Battery powered NOAA
- Weather radio with extra batteries or hand-crank radio
- □ Car charger for mobile phone
- Battery operated digital TV with car charger adapter
- Grill with extra propane, charcoal, or sterno (Outdoor Use Only)
- Matches in waterproof container or butane starter for grill
- Paper plates/bowls/cups, plastic eating utensils, napkins, paper towels, moist towelettes
- Manual can opener and bottle opener
- □ Cleaning supplies
- Non-scented liquid household chlorine bleach or water purification tablets
- □ Work gloves
- 🗆 Duct tape
- Heavy-duty outdoor extension cords
- □ Waterproof tarps
- □ Plastic sheeting
- □ Rope
- Basic tool kit
- Corded phone

- Smoke detectors
- Carbon-monoxide detectors
- Two-way radio if power, terrestrial telephone and cell towers fail
- □ Fire extinguisher
- Waterproof container or resealable plastic bag to store important papers like insurance, medical, bank, or Social Security documents/ numbers
- Cash (without power, credit cards are unusable)
- 🗆 First Aid Kit
- Two weeks supply of prescription drugs
- □ Two weeks supply of vitamins
- □ Over the counter pain reliever
- Antibacterial hand soap
- Toilet paper
- Plastic garbage bags
- □ Mosquito repellent
- □ Sunscreen
- □ Toiletries/Hygiene items

Health Essentials

- Documentation, license
- Non-perishable food
- Medications

🗆 Water 🚬





Your First Aid Kit

A first aid kit should be kept in the home and each automobile and should include:

- □ Sterile adhesive bandages
- Sterile gauze pads
- Hypoallergenic adhesive tape
- Triangular bandages (3)
- Sterile roller bandages, antibiotic ointment, scissors, tweezers, needle, moistened towelettes, antiseptic, thermometer, tongue blades (2)
- □ Tube of petroleum jelly or other lubricant
- □ Assorted sizes of safety pins
- Cleansing agent/soap
- □ Latex gloves (2 pairs)
- □ Sunscreen
- 🗆 Bug repellent
- Aspirin or non-aspirin pain reliever, anti-diarrhea medication, antacid
- Bottled water and other fluids







Hurricane Family Preparedness

- □ Hold a family meeting
- Discuss the hazards of hurricanes. Encourage children to talk about their fears and explain some of the things you'll be doing to keep everyone safe. Start a written list of things you'll need to take care of and encourage everyone in the family to contribute their ideas.
- Discuss whether you'll need to evacuate
- Determine whether you live in an evacuation zone and, if so, where you will go if an evacuation order is given. Going to a family or friend's house or hotel outside the evacuation area is your best choice. If you choose to go out of town, do so well in advance of the storm. Since shelters provide for only basic needs, this should be your choice of last resort.
- Ensure your assets are protected
- Inventory your home possessions and videotape or photograph items of value. Review your insurance policies to ensure you have adequate coverage.
- Assess your home for vulnerable areas
- Do a walk-through of your home and property to evaluate your roof, windows, garage door, landscaping, etc. and determine what actions you will take.
- □ Make a plan to protect your vehicles
- Decide where you will store or park your vehicle, boat or RV. Check your vehicle insurance policy and keep it in the same safe place as your homeowner's policy.
- □ Secure your home
- Decide what actions you will need to take to protect your home and your property (shutters, generator, trim trees), and to keep as comfortable as possible during recovery.
- Discuss whether anyone in your home is elderly or has special needs and, if so, make arrangements in advance to accommodate those needs.

August 2022

HURRICANE PREPAREDNESS PLAN

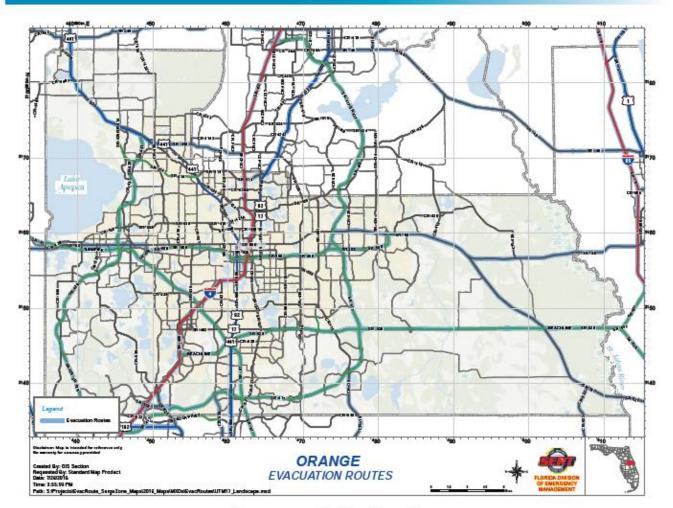


Hurricane Family Preparedness

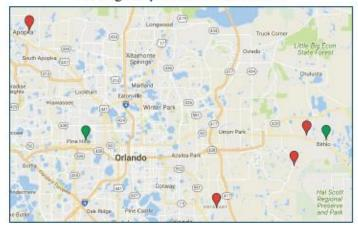
- Determine how you will address your pet's needs and make a plan for your pet in case you have to evacuate. If appropriate, plan for large animals such as horses
- □ Gather your supplies
- Determine your family's food, water and medical needs and assemble your hurricane kit according to those needs (see sidebar for essential items to include)
- Notify others of your plan
- Let family or friends know what your hurricane plan is so they can check on you in the aftermath of the storm. Establish an out-of-town contact
- Plan ahead for the possibility of becoming separated from your family and friends, whether it is a personal emergency or a larger-scale disaster
- Start by designating a single, out-of-town contact that your family or household members can call, e-mail or text message should a disaster occur. If local phone service is overwhelmed, it may be easier to call outside the area. Your contact should be aware that they are your family's designated contact
- □ All of your loved ones should agree to call the out-of town contact to report their whereabouts and welfare
- Regular contact with your designated person will help to keep everyone informed. After initial contact and depending on the circumstances, you might set a specific check-in time
- □ When telephone lines are busy, e-mails or text messages may go through when calls cannot
- Create an emergency contact list; include phone numbers and e-mail addresses for your designated out-of-town contact, loved ones, neighbors and other emergency numbers such as police, fire and your physician
- □ Make copies of the list for every family member and print a copy to keep by the phone and with your emergency supplies
- Make sure to secure outside structures and get all outside items and bring everything inside including patio chairs, grills potted plants and balcony items



Orange County Evacuation Zones



Emergency Shelter Locations



Please visit your community website at: www.jacksonparkcondos.com

August and September 2022

Sunday	Monday	Tuesday	Wednesday	Thursday	Friday	Saturday
August	1 Monthly Assessment Due	2 Garbage/Trash Pick-Up	3	4	5 Garbage/Trash Pick-Up	6
7	8	9 Garbage/Trash Pick-Up	10 Back to School	11	12 Garbage/Trash Pick-Up	13
14	15 Grace Period Ends for Monthly Assessment	16 Garbage/Trash Pick-Up	17	18	19 Garbage/Trash Pick-Up	20
21	22	23 Garbage/Trash Pick-Up	24	25	26 Garbage/Trash Pick-Up	27
28	29	30 Garbage/Trash Pick-Up	31			
Sunday	Monday	Tuesday	Wednesday	Thursday	Friday	Saturday
September				1 Monthly Assessment Due	2 Garbage/Trash Pick-Up	3
4	5 LABOR DAYO DWD Offices Closed	6 Garbage/Trash Pick-Up	7	8	9 Garbage/Trash Pick-Up	10
11 NEVER FORGET	12	13 Garbage/Trash Pick-Up	14	15 Grace Period Ends for Monthly Assessment	16 Garbage/Trash Pick-Up	17
18	19	20 Garbage/Trash Pick-Up	21	22	23 Garbage/Trash Pick-Up	24
25	26	27 Garbage/Trash Pick-Up	28	29	30	